# Cementirholding

**Nine Months Results** 

London November 12<sup>th</sup>, 2010

### Legal disclaimer

This document has been prepared by Cementir Holding Group for information purposes only and it is not intended as an offer or solicitation of an offer to purchase or sell any financial instrument.

Any forward-looking statement on Group performance has not been independently verified and it is based on management best judgment of current macroeconomic conditions but no representation or warranty, express or implied, is made and no reliance should be placed on the fairness, accuracy, completeness or correctness of the information contained herein.

Final results may differ substantially from any forecast included herein.

This presentation is being distributed to professional investors only and may not be reproduced, redistributed or published in whole or in part without Cementir Holding's authorization.

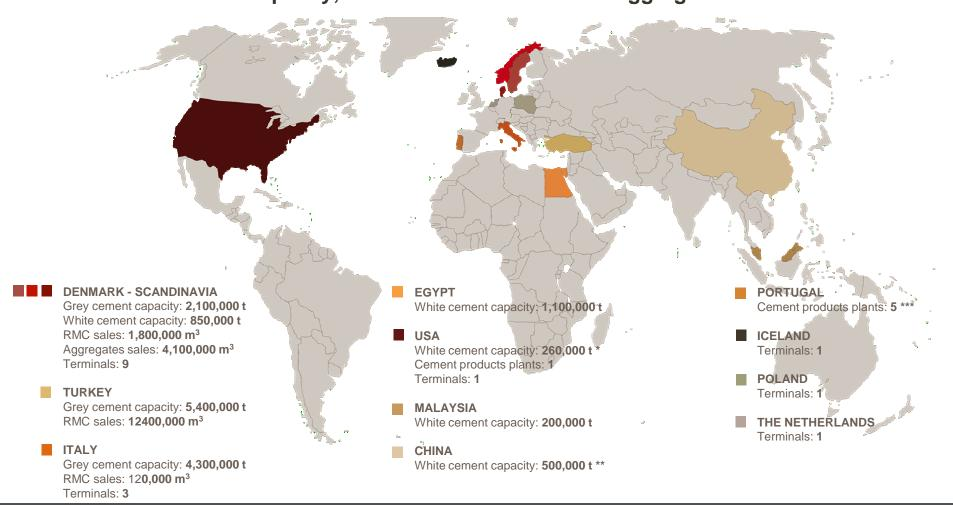
For further information please contact our Investor Relations Office:

T+39 06 32493227 F+39 06 32493277 E invrel@cementirholding.it

## **Group overview - International presence**



Cementir Holding operates production plants in 13 countries ~ 15 mt of cement capacity; 3.1 m of Rmc and 4.1 m of aggregates sold in 2009





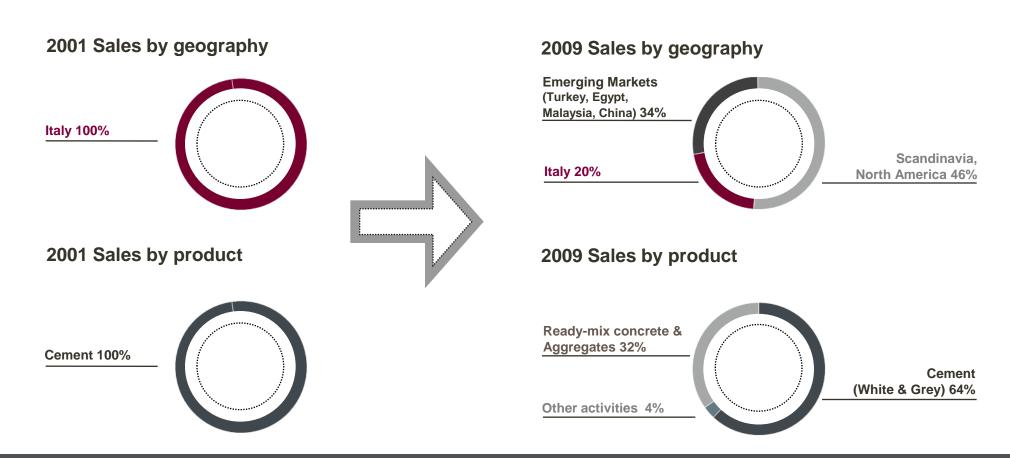
<sup>\*</sup>In JV with Heidelberg and Cemex (Cementir Holding holds a 24,5% stake)

<sup>\*\*</sup> Incremental 500,000 tons from Q1 2010 \*\*\* In JV at 50% with Secil

# Successful expansion of Cementir Holding from local to global player...

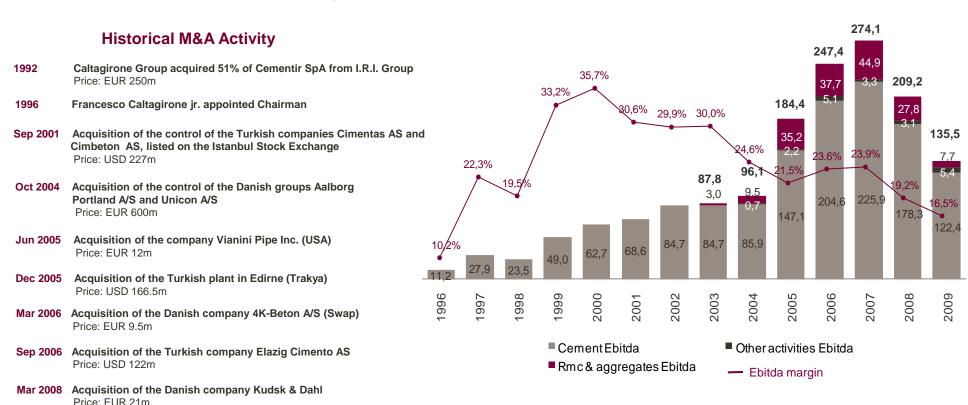


Since 2001 over Euro 1.1 billion invested to increase diversification: today 80% of sales derive from international operations

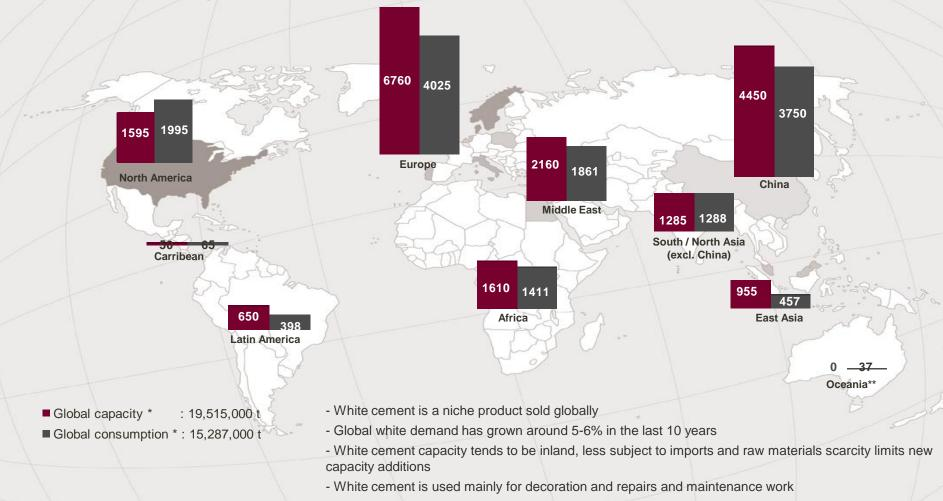


Since '96 the Group has grown strongly (21% Ebitda CAGR) with M&A playing a key role Since '04 no major acquisition has been made

We remain prudent on external growth for the immediate future



#### Cementir Holding is #1 worldwide with 3 m tons of production capacity



<sup>\*</sup> Source: Cementir Holding estimates (2009)

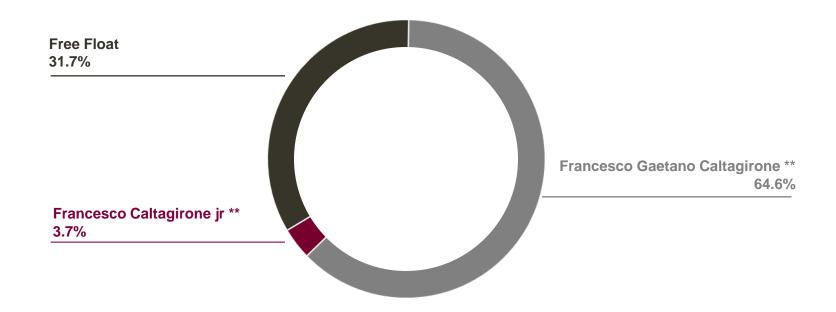
<sup>\*\*</sup> The white cement produced in Oceania contains so much iron that the whiteness does not exceed 90% (called off-white), so that it is not included

# **9M 2010 FINANCIAL HIGHLIGHTS**

(EUR '000)	9M 2010	9M 2009	Chg %	Q3 2010	Q3 2009	Chg %
Revenues	630,905	629,976	0.2%	231,131	210,801	9.6%
Raw Materials and Fuels	(292,727)	(273,178)	7.2%	(112,450)	(85,693)	31.2%
Personnel costs	(104,973)	(112,236)	-6.5%	(35,269)	(32,343)	9.1%
Other operating costs	(148,780)	(144,883)	2.7%	(53,266)	(54,297)	-1.9%
Ebitda	84,372	100,149	-15.7%	34,234	42,036	-18.6%
Ebitda Margin	13.4%	15.9%		14.8%	19.9%	
D&A	(64,370)	(60,542)	6.3%	(21,457)	(20,163)	6.4%
Ebit	20,002	39,607	-49.5%	12,777	21,873	-41.6%
Ebit Margin	3.2%	6.3%		5.5%	10.4%	
Financial result	7,672	(1,461)		1,348	(580)	
Profit before tax	27,674	38,146	-27.5%	14,125	21,293	-33.7%

Net debt reduction and cash generation is a priority and our objective is to keep deleveraging





Caltagirone Spa Group is a family-controlled industrial concern with 2009 consolidated sales of around € 1.3 bn
The Group holds financial investments in several quoted companies

