

Engineering & Construction Conference



Milan, April 7th 2016



2015 RESULTS

**COUNTRIES OF OPERATION** 

**GROUP OVERVIEW** 

SACCI ACQUISITION

**OUTLOOK FOR 2016** 





### 2015 RESULTS



### **Executive summary – FY 2015**

- **Revenue from sales and services** up 2.2% vs. last year (+2.7% at constant exchange rates)
- Cement volumes decreased 2.0%, ready-mixed concrete up 7.3% and aggregates up 17.0%
- Ebitda reached EUR 194.0 million. Excluding non recurring items of EUR 15 million, Ebitda was EUR 179 million (in line with 2014 excluding non recurring). At constant FX Ebitda would have come to EUR 197 million
- Improved performance in Scandinavian countries and Italy, plus the stable contribution of the Far East, offset the lower earnings of Turkey and Egypt and the negative impact of depreciation of some currencies
- Ebit of EUR 97.6 million (-6.2%), due to non recurring impairment losses and provisions of EUR 12.2 million
- **Net financial income** of EUR 4.0 million (expense of EUR 4.6 million in 2014)
- **Group net profit** increased to EUR 67.5 million (-5.8%) with EPS of 0.42
- Net financial debt at EUR 222.1 million, declining by EUR 56.2 million compared to 31 December 2014 (EUR 278.3 million)
- FY 2015 targets for Ebitda and net debt achieved:

(EUR million)	ACTUAL 2014	ACTUAL 2015	TARGET 2015	ACHIEVEMENT
EBITDA	192.4	194.0	190	4
Net financial debt	278.3	222.1	230	4



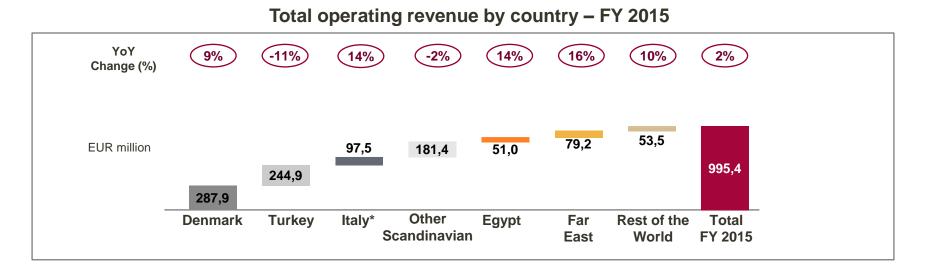
### **Consolidated income statement**

(EUR million)	2015	2014	Change %
REVENUE FROM SALES AND SERVICES	969,0	948,0	2,2%
Change in inventories	(5,6)	(3,9)	
Other revenue	31,9	29,0	
TOTAL OPERATING REVENUE	995,4	973,1	2,3%
Raw materials costs	(409,7)	(398,9)	2,7%
Personnel costs	(149,7)	(147,6)	1,4%
Other operating costs	(241,9)	(234,1)	3,3%
TOTAL OPERATING COSTS	(801,3)	(780,6)	2,7%
EBITDA	194,0	192,4	0,8%
EBITDA Margin %	20,0%	20,3%	
Amortisation, depreciation, impairment losses and provisions	(96,4)	(88,3)	9,1%
EBIT	97,6	104,1	(6,2%)
EBIT Margin %	10,1%	11,0%	
FINANCIAL INCOME (EXPENSE)	4,0	(4,6)	(186,9%)
PROFIT (LOSS) BEFORE TAXES	101,6	99,5	2,2%
Income taxes	(26,5)	(20,8)	27,9%
Tax rate	26,1%	20,9%	
PROFIT (LOSS) FOR THE YEAR	75,1	78,7	(4,6%)
Non-controlling interests	7,6	7,1	7,5%
GROUP NET PROFIT	67,5	71,6	(5,8%)
Sales volumes ('000)	2015	2014	Change %
(real and white compart (matrix tang)	0.269	0 500	(2.00/)

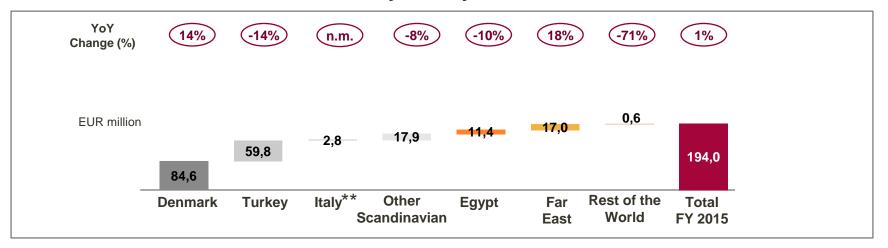
Sales volumes ('000)	2015	2014	Change %
Grey and white cement (metric tons)	9.368	9.560	(2,0%)
Ready-mixed concrete (m <sup>3</sup> )	3.749	3.495	7,3%
Aggregates (metric tons)	3.813	3.259	17,0%

### **Countries contributions to 2015 Revenue and Ebitda**

C cementirholding



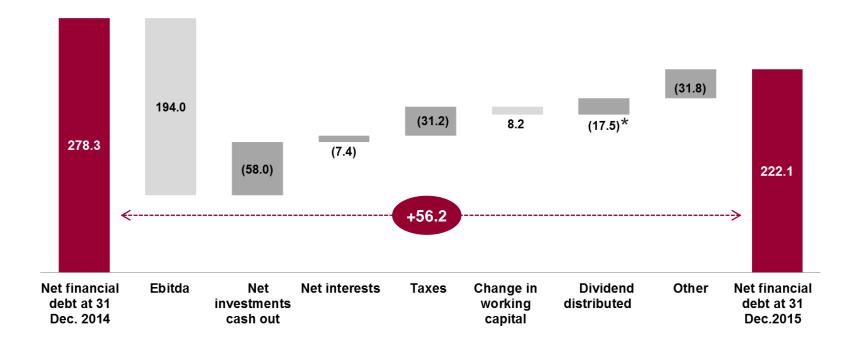
Ebitda by country – FY 2015



\* Includes Operating revenue of Cementir Holding Spa

\*\* Includes Ebitda of Cementir Holding Spa, totalling EUR -2.0 million in 2015 (EUR -0.6 million in 2014)

- Strong attention to cash flow generation, close control of capex and measures to contain net working capital
- Despite relatively stable Ebitda, net financial debt decreased to EUR 222.1 million, an improvement of EUR 56.2 million vs. Dec-14



#### EUR million

Ccementirholding

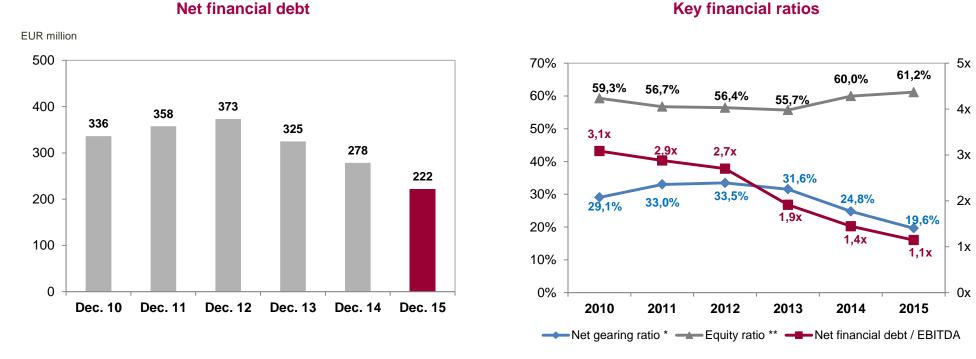
\* Of which EUR 15.9 million distributed by Cementir Holding Spa

## (7)

Progressive reduction of net financial debt ۰

Net financial debt

Improvement of key financial indicators and net financial debt / Ebitda ratio reached 1.1x at 31 Dec. 2015, ۲ leaves room for exploiting potential opportunities on the market

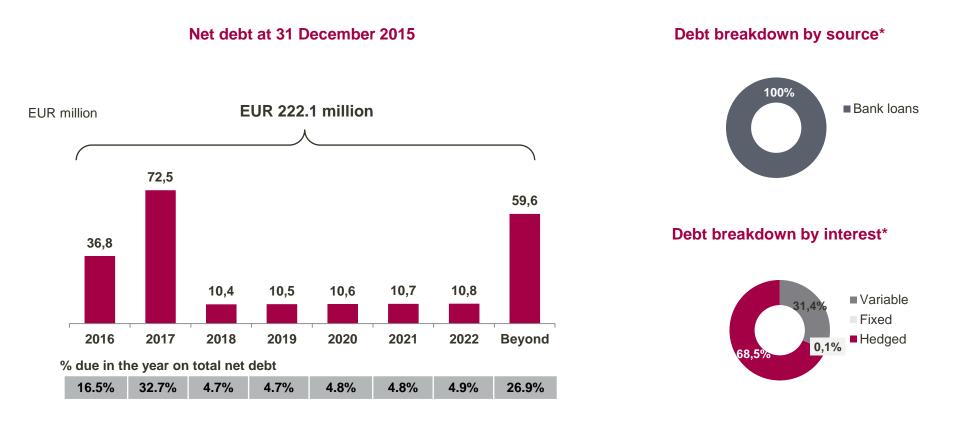




\* Net financial debt / Total equity

\*\* Total equity / Total assets

Net debt maturity profile confirm the financial strength: only 16.5% of net debt is due within 2016



## cementirholding

\* Calculated on a gross debt of EUR 365 million (as of Dec. 31, 2015)



#### EUR/million

CAPITAL EMPLOYED	31/12/2015	31/12/2014
NON CURRENT ASSETS & LIABILITIES		
Tangible, intangible and financial assets	1,290.4	1,348.8
Deferred taxes assets/ liabilities	(8.7)	(13.6)
Other non current assets/ liabilities	(35.8)	(38.9)
TOTAL NON CURRENT ASSETS & LIABILITIES	1,245.9	1,296.3
CURRENT ASSETS & LIABILITIES		
Inventories	140.0	145.7
Trade receivables	174.1	178.1
Trade payables	(180.5)	(181.6)
Working Capital	133.6	142.2
Other current assets/ liabilities	(26.3)	(36.9)
TOTAL CURRENT ASSETS & LIABILITIES	107.3	105.3
TOTAL CAPITAL EMPLOYED	1,353.2	1,401.6

FINANCIAL SOURCES	31/12/2015	31/12/2014
Equity attributable to the owners of the parent	1,048.7	1,043.1
Equity attributable to non-controlling interests	82.4	80.2
TOTAL EQUITY	1,131.1	1,123.3
NET FINANCIAL DEBT	(222.1)	(278.3)
TOTAL FINANCIAL SOURCES	1,353.2	1,401.6



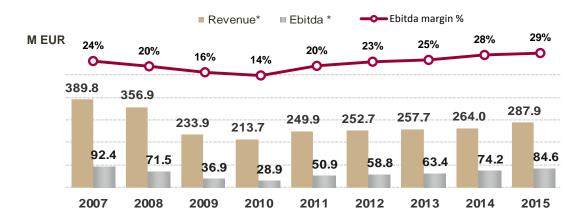


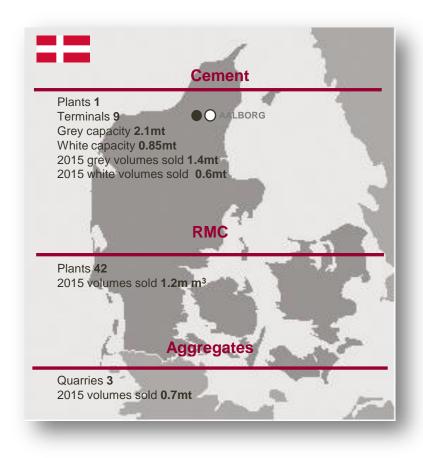
### **COUNTRIES OF OPERATION**



### **Denmark** Cementir Holding is the only cement producer and #1 in RMC

- In Denmark the construction industry, in particular residential sector and public infrastructure projects, made a progress, helped by mild winter temperatures
- Cement and rmc volumes increased by 7.5% and 14.7% respectively, in 2015
- Stable prices in the domestic market and higher prices in export markets
- Rigorous control of fixed production costs led to improve industrial profitability
- Operating revenue increased y-o-y by 9%, Ebitda by 14%
- Ongoing main project is the Metro City Circle Line in Copenhagen





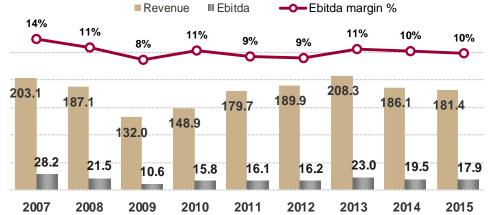
### Other Scandinavian Countries Cementir Holding is the #1 RMC player in Norway and a leading player in Sweden

13

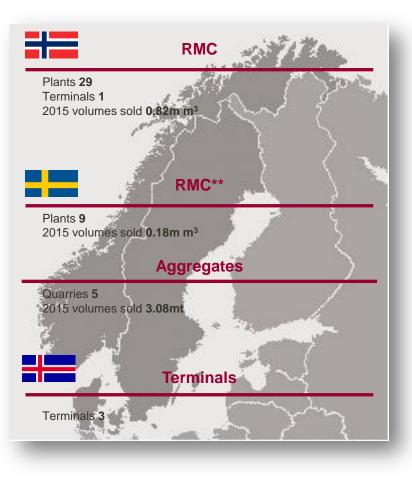
- Norway rmc volumes fell down by 9.1% primarily due to the contraction in the residential building sector in the Oslo urban area and the completion of some major infrastructure projects
- In Sweden significant increase of rmc volumes (+24.8%) and aggregates (+20.6%) driven by numerous public works (hospitals, railway stations) in the Malmö area, in the south of the country, where plants are located
- Depreciation of NOK (-7.2% vs. 2014 on average)

**cementir**holding

- Unicon\* reached 0.8m m3 sold in Norway and 0.18m m3 sold in Sweden
- Yearly operating revenue declined y-o-y by -2.5%, Ebitda by -8.2%



#### M EUR

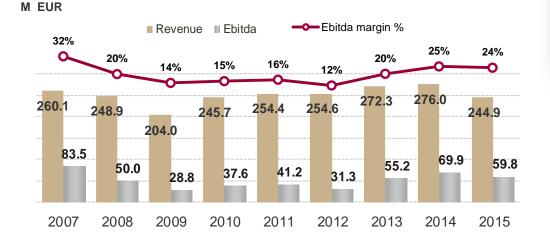


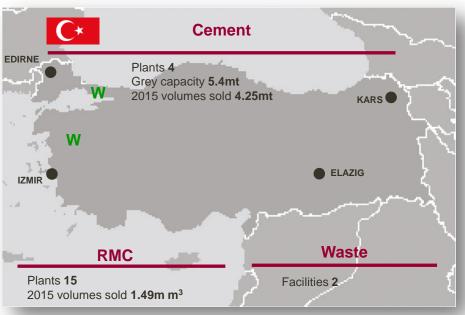
#### \* Unicon is a wholly owned subsidiary of Aalborg Portland, which in turn is 100% owned by Cementir Holding \*\* In Sweden Unicon operates in 50:50 jv with Skanska

### **Turkey** Cementir Holding is among the top producers

14

- The market was adversely affected by unfavorable winter conditions and political uncertainty
- Sales revenue, in local currency, down 2.6% on 2014 driven by lower cement volumes (-10.7%) both in the domestic and export markets (unrest in various countries in the Mediterranean and Middle East). Rmc revenue were in line with 2014, with higher volumes and lower prices
- Depreciation of TRY (-4.2% vs. 2014 on average)
- 2015 Ebitda and revenue include one-off income of 15 M€ related to the revaluation of non-operating lands (in 2014 one-off income of 12.1M€)
- Operating costs decreased due to the drop in fuel prices and lower fixed production costs (improvement in industrial efficiency)





### Italy Cementir Holding is the 4<sup>th</sup> cement producer

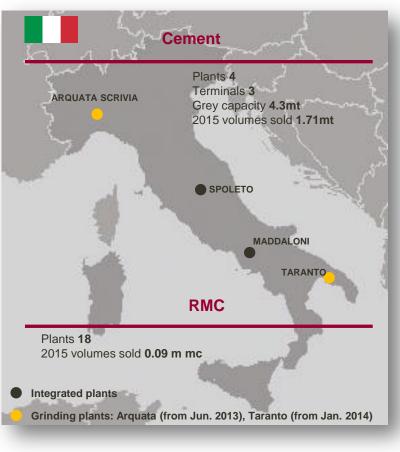


- Domestic demand showed timid signs of recovery, also benefiting from the favorable weather conditions in 4Q 2015
- Higher volumes of cement and concrete with slightly lower prices
- · Careful management control of fixed and variable costs
- In 2015 Ebitda turned positive

C cementirholding

• We believe the fragmented Italian cement industry is ready for consolidation

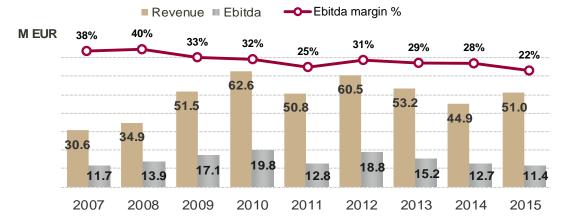




\* Includes Ebitda of Cementir Holding Spa, totalling EUR -2.0 million in 2015 (EUR -0.6 million in 2014).

### Egypt Cementir Holding is the 1<sup>st</sup> white cement producer

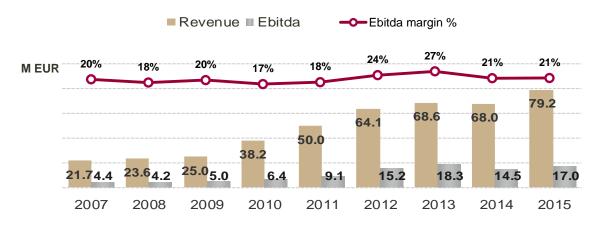
- Good performance of the local market, which offset the difficulties in export sales, severely influenced by the political instability in countries in the Mediterranean and the Middle East
- Cement sales increased by 4.5% on 2014 and revenue in local currency up 3.4% for the year
- Ebitda driven down by the rise in variable production costs due higher fuel costs
- The investment on a petcoke mill will enable the use of petcoke as the main fuel source as of 2016, overcoming current fuel supply and cost issues
- Appreciation of EGP (+9.8% vs. 2014 on average)






### Far East (China and Malaysia) Cementir Holding is one of the leading producers in white cement

- In **China**, the construction sector suffered a slowdown. Contraction in domestic demand partially offset by the increase in export sales
- Revenue of 39.5 M€ (37.8 M€ in 2014) and Ebitda of 10.3M€ (9.4 M€ in 2014)
- Ebitda margin of 26.1%, despite the recession and thanks to reduction in production costs (savings on procurement of raw materials)
- In **Malaysia** significant increase of white cement volumes (+58.3%) due to plant's expansion. Increased exports to many countries (Australia, Vietnam, South Korea)
- Revenue of 38.0M€ (28.8 M€ in 2014) and Ebitda of 6.7 M€ (5.0 M€ in 2014)
- Higher fixed costs due to the startup of the second production line



**cementir**holding



\* In December 2014, expansion works were completed to increase cement production capacity from 0.2 to 0.35 million tons.



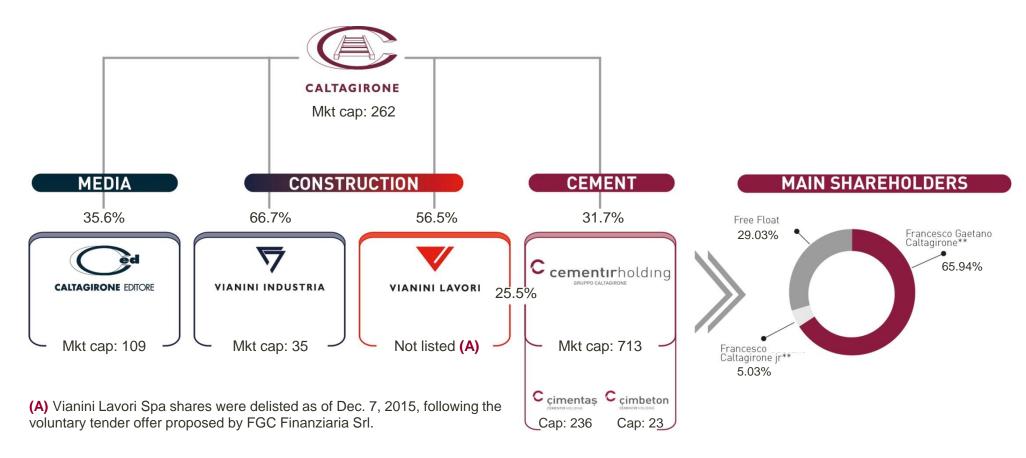
### **GROUP OVERVIEW**



### **Group structure and main shareholders\***

**cementır**holdıng

- Caltagirone Spa Group is a family-controlled industrial concern with consolidated operating revenue of EUR 1.35 billion in 2015
- The Group holds financial investments in several listed companies



\* Mkt caps, in Euro million, are based on prices as of April 4<sup>th</sup>, 2016 \*\* Directly and indirectly as of December 31<sup>st</sup>, 2015 (19)

### **Group overview - International presence**

- Cementir Holding operates in 16 countries with approx. 15.1 mt of cement capacity
- In 2015 the Group sold 7.4 mt of grey cement, 2.0 mt of white cement, 3.7 mm<sup>3</sup> of readymixed concrete and 3.8 mt of aggregates

#### DENMARK - SCANDINAVIA

Grey cement capacity: **2.1 million t** White cement capacity: **0.85 million t** RMC sales: **2.2 million m<sup>3</sup>** Aggregates sales: **3.8 m<sup>3</sup>** Terminals: **10** 

#### TURKEY

Grey cement capacity: **5.4 million t** RMC sales: **1.5 million m<sup>3</sup>** Waste management facilities: **2** 

#### ITALY

Grey cement capacity: **4.3 million t** RMC sales: **0.1 million m<sup>3</sup>** Terminals: **3** 

#### EGYPT

White cement capacity: 1.1 million t

CHINA White cement capacity: 0.7 million t

MALAYSIA\* White cement capacity: 0.35 million t

#### USA

White cement capacity: **0.26 million t** \*\* Cement products plants: **1** Terminals: **1** 

#### UK

Terminals: 1 Waste management facilities: 1 AUSTRALIA Terminals: 4

- ICELAND Terminals: 3
- POLAND
   Terminals: 1
- GERMANY Terminals: 1
- HOLLAND

RUSSIA Terminals: 2

## C cementirholding

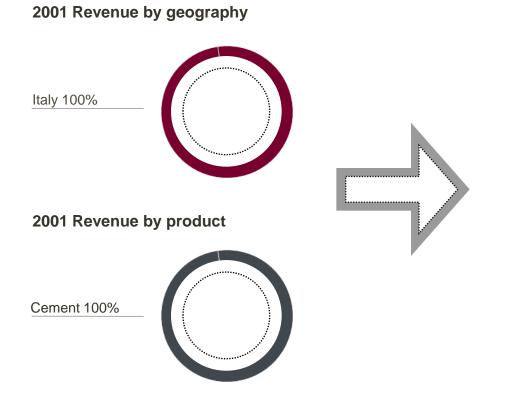
\* In December 2014, expansion works were completed to increase cement production capacity from 0.2 to 0.35 mt. \*\* In JV with Heidelberg and Cemex (Cementir Holding holds a 24.5% stake)



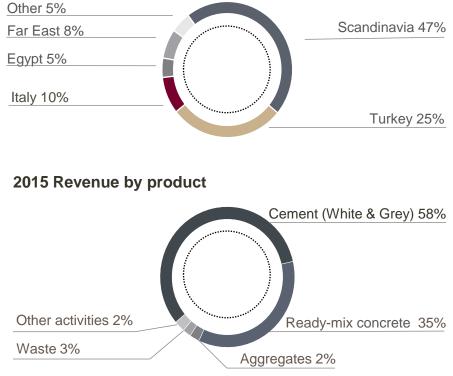
### Expansion supported by external growth strategy



### Today 90% of revenues derive from international operations

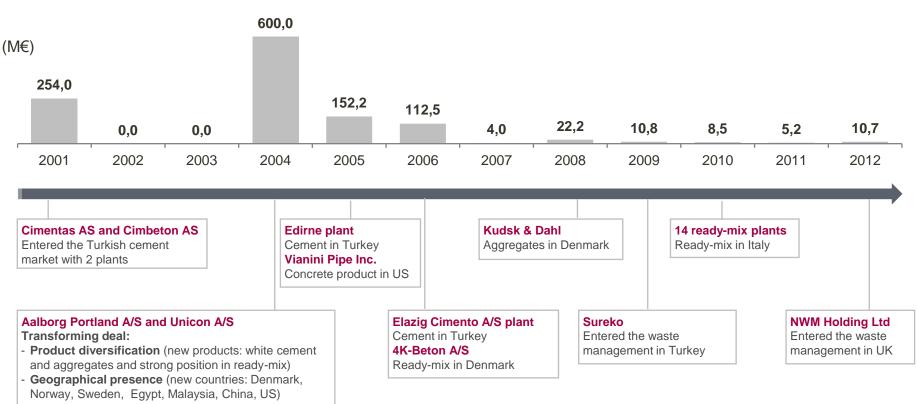


#### 2015 Revenue by geography





# Since 2001 over EUR 1.1 billion invested in acquisitions to increase geographical and product diversification



From being an Italian cement producer, Cementir is today an international player operating in 16 countries



### Cementir has a strong track-record in successful partnerships / JVs



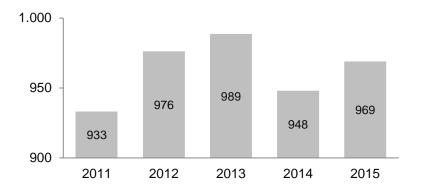
- \* FLSmidth is a global engineering company supplying one source plants, systems and services to the cement and minerals industries
- \*\* Adelaide Brighton Joint Venture aimed at producing and distributing White cement in Malaysia and Australia



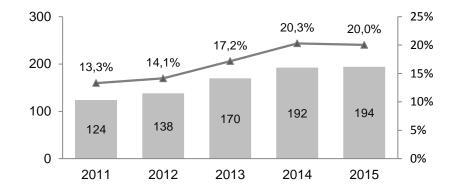
### Key financials



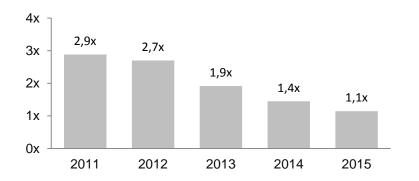
Revenue (M€)



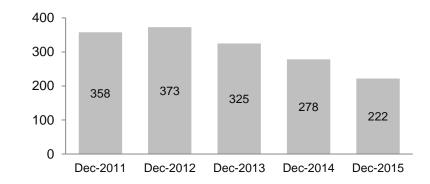
Ebitda (M€) and Ebitda Margin (%)



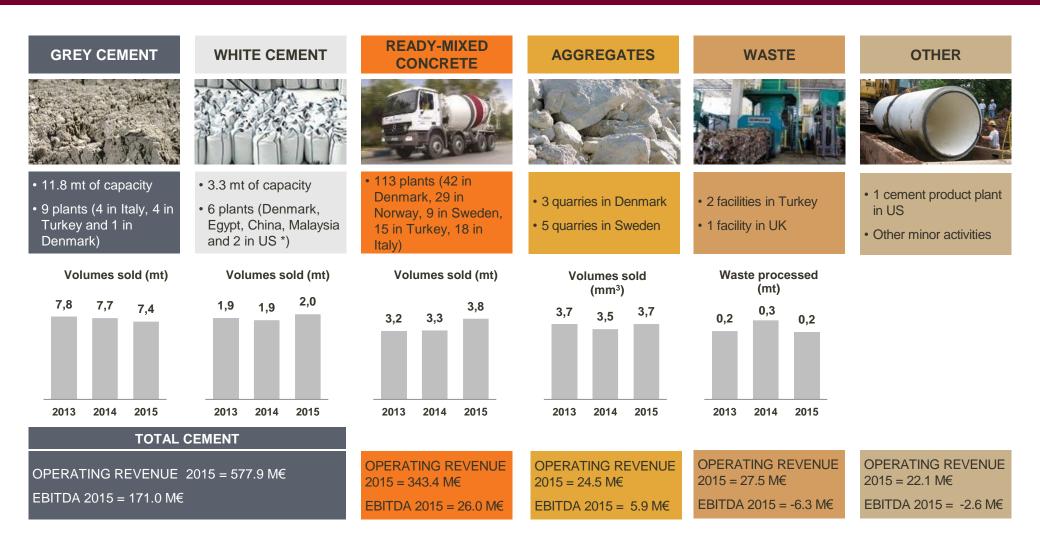
Net debt / Ebitda



Net debt (M€)



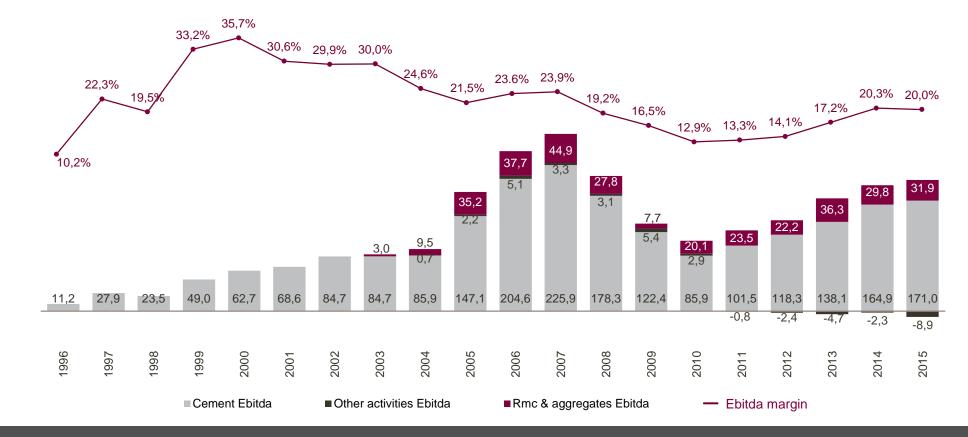
### **Key financials by Product**



\* In US, JV with Heidelberg and Cemex (Cementir Holding holds a 24.5% stake)

# Cementir Holding has grown significantly through acquisitions, entirely financed by cash flow and debt

	1996	1997	1998	1999	2000	2001	2002	2003	2004	2005	2006	2007	2008	2009	2010	2011	2012	2013	2014	2015
Ebitda EUR million	11.2	27.9	23.5	49.0	62.7	68.6	84.7	87.8	96.1	184.4	247.3	274.1	209.2	135.5	108.9	124.2	138.1	169.7	192.4	194.0



### White cement – premium product

### White cement is a premium product

- Availability of white cement raw material is scarce compared to grey cement
- Used in constructions where aesthetics are of high importance
- Production costs are higher than grey cement

### White cement applications

- Terrazzo
- Coloured mortars
- Pre-cast concrete elements
- Cast stone
- Glass fibre reinforced concrete
- Swimming pools
- · Paving stones
- Roofing tiles
- Garden ornaments
- · Plasters and grouts
- Street furniture
- Road barriers







27



Masonry blocks for Velodrom (Olympic Games London)
 Precast elements, Holstebro Court House
 Street furniture by Gunnar Näsman
 Precast elements, Tuborg Nord
 Coloured mortars
 Precast tunnel elements
 Paving stones
 Paving stones

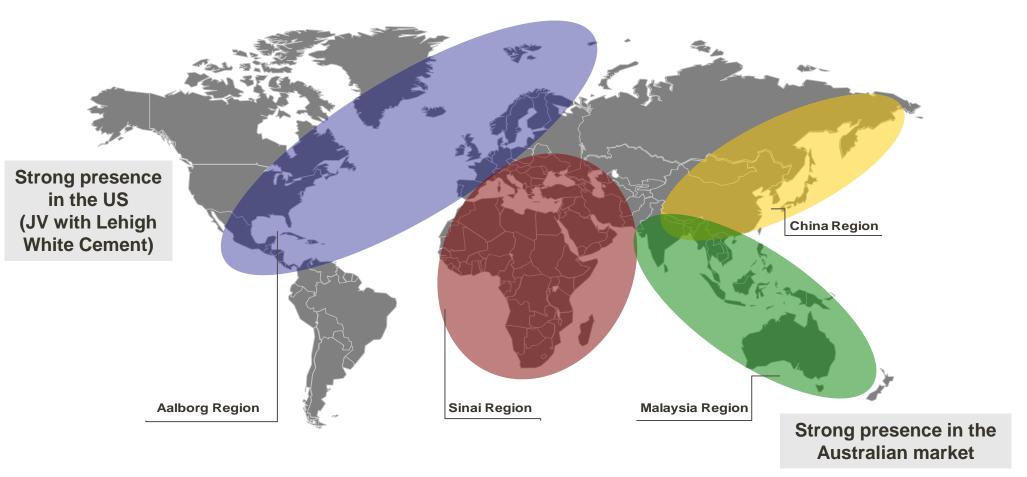








### With a capacity of 3.3 Mt, Cementir Holding is by far the greatest competitor in this market





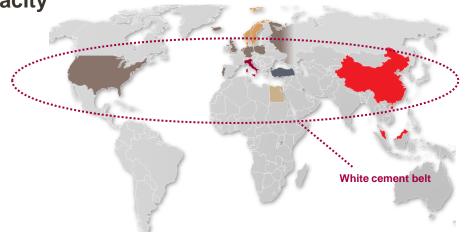
### #1 worldwide with 3.3m tons of production capacity

- Niche product sold globally
- Highly efficient white cement production facilities in strategically important markets (Denmark, Egypt, China, Malaysia, US)
- Very strong position in Middle East, Mediterranean and Asia with higher growth prospects
- Considerable raw material reserves at all production facilities

### White cement market overview

- Estimated demand in 2014 of about 18.6 Mt with further increase forecasted of almost 22 Mt in 2019
- North America will lead the Global demand replacing China that will see the stable consumption over the next 5 years
- Asia Pacific (Ex-China), Latin America and MEA will remain its performance above the average global consumption
- Demand moves broadly in line with grey cement consumption, however it is less of a commodity product and consumption can be advanced by the creation of positive perceptions in terms of fashion /aesthetics and effective promotion through marketing
- White cement is used for both renovation (decoration and repairs & maintenance work) and new build

Cementirholding



	2014 Capacity	2014 Production	2014 Consumption	2014 Per capita Consumption	Consumption CAGR 2014 - 2019
	(kt)	(kt)	(kt)	(kg)	(%)
Asia (excl China)	2,977	2,425	2,483	1.0	5.0%
China	6,815	4,815	4,769	3.5	1.0%
Europe	6,284	3,923	3,249	67.65	2.7%
Eastern Europe & CIS	2,431	1,740	1,217	2.4	2.9%
Western Europe	3,854	2,183	2,032	132.9	2.6%
Middle East & Africa (MEA)	8,131	5,758	6,080	9.4	4.1%)
Middle East	4,775	3,459	3,880	16.7	3.7%
Africa (mainly North)	3,356	2,299	2,199	2.0	4.9%
North America	800	532	968	5.8	6.6%
Latin America	1,633	1,100	1,005	1.6	4.9%
Total	26,640	18,553	18,553	2.3	3.4%



### Waste Management Business (Turkey & UK)

### **Investment rationale**

- Waste is strategically important to reduce fossil fuels impact on cement and to lower overall energy costs
- Potential for synergies with cement business by reducing production costs and CO<sub>2</sub> emissions
- Huge, fragmented market with interesting industrial developments
- Non-cyclical industry
- Exportable business model and know how to other markets

### History

- In 2009 Recydia was established and acquisition of Sureko
- In 2011 landmark 25-year contract to manage and process 700,000 tons per annum of Istanbul municipality solid waste (14% of total municipal waste of the capital)
- In July 2012 Recydia completed the acquisition of Neales Waste Management Group in UK for around EUR 11 million
- 2015 Waste business revenue reached EUR 27.5 million
- In 2015 capex completed in both Kömürcüoda (Hereko) and Neales







### Our business goal is to capture value from waste collection to disposal across the entire value chain

	Sureko (Kula - Turkey)	Hereko (Kumurcuoda - Turkey)	Neales (Blackburn - UK)
Collection or receipt	Collect industrial solid waste	Receive municipal waste from Istanbul municipality	Collect industrial, municipal and hazardous waste
Treatment / Sorting	<ul><li>Biological treatment</li><li>Mechanical sorting</li><li>Storage</li></ul>	<ul> <li>Advanced Mechanical Biological Treatment Plant</li> <li>Mechanical sorting (magnets, optical sorters, etc.)</li> <li>Biological treatment (drying and decomposing processes)</li> </ul>	<ul> <li>Advanced Material Recycling Facility for mechanical sorting (magnets, optical sorters, etc.)</li> <li>Facility management and outsourcing</li> </ul>
Produce valuable products (recyclables & alternative fuels)	<ul> <li>Metals, plastics, glass</li> <li>Organic fertilizers</li> <li>Cardboard and papers</li> <li>Refuse Derived Fuel (RDF)</li> <li>Solid Recovered Fuel (SRF)</li> </ul>	<ul> <li>Metals, plastics, glass</li> <li>Organic fertilizers</li> <li>Cardboard and papers</li> <li>Refuse Derived Fuel (RDF)</li> <li>Solid Recovered Fuel (SRF)</li> </ul>	<ul> <li>Metals, plastics, glass</li> <li>Organic fertilizers</li> <li>Cardboard and papers</li> <li>Refuse Derived Fuel (RDF)</li> </ul>
Disposal / Landfill	Disposal of the remaining waste or Proprietary landfill	Disposal of the remaining waste or Landfill	Disposal of the remaining waste or Proprietary landfill

### Sacci Summary transaction overview



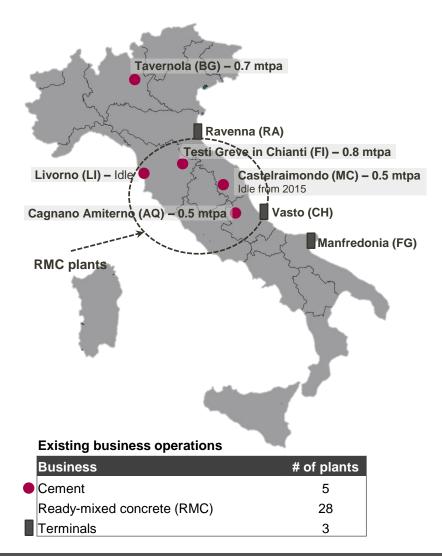
Key Terms	<ul> <li>Binding offer to acquire the business division for the production of cement and ready-mixed concrete of Sacci Spa ("Sacci"): <ul> <li>5 cement plants (Testi- Greve in Chianti, Cagnano Amiterno, Tavernola, Castelraimondo, Livorno)</li> <li>3 terminals (Manfredonia, Ravenna and Vasto)</li> <li>Ready-mixed concrete plants, mainly located in Central Italy</li> <li>Transport service</li> <li>Equity investments in the consortium companies Energy for Growth and San Paolo, and in the Swiss registered company Fenicem SA</li> </ul> </li> </ul>
	<ul> <li>Total transaction value:</li> <li>EUR 125 million, financed through new and existing credit lines</li> <li>Price paid in two tranches: <ul> <li>EUR 122.5 million - at closing</li> <li>EUR 2.5 million - 24 months after the closing</li> </ul> </li> <li>Closing expected by the end of July 2016</li> </ul>
Steps and conditions	<ul> <li>Board of Directors of Sacci resolved to include the Offer in Sacci's composition with creditors on 29 Dec. 2015</li> <li>Approval of Antitrust obtained in March 2016</li> <li>Sacci's composition with creditors submitted to the vote of creditors and then to endorsement by the Court of Rome</li> </ul>

- Enhances Cementir's positioning in Italy
  - Complementary geographies (North and Central Italy) with higher growth potential and greater profitability

- Regions in the North of Italy have normally higher prices than Central /Southern part of the country
- Captures synergies estimated at around EUR 10 million once the integration is completed
  - Streamline the distribution network for the Sacci's new plants and Cementir's plants
  - Sales and logistics
  - Global procurement
- Improves Cementir's position and leverage to any recovery of the Italian market
  - Broader and more efficient industrial base to benefit from expected favourable mediumterm upward trend in Italy



# Sacci: the fifth largest Italian cement player Focus on operations



**cementır**holdıng

- Fifth largest player with operations in Central and Northern Italy
  - Market share of approx. 6%
- Vertical integrated in ready-mixed concrete
  - 28 rmc plants mainly in Central regions
- Headquartered in Rome

- The Group expects to achieve Ebitda of approx. EUR 190 million and a net financial debt of about EUR 180 million, with planned industrial investments of EUR 65-70 million
- These forecasts do not include acquisitions or other changes of perimeter (Sacci is excluded)
- The assumptions are considered conservative, especially as regards Turkey, where the geopolitical situation remains highly unstable, with possibile repercussions on the Turkish Lira
  - The assumption for average exchange rate EUR/TRY for 2016 is 3.56
  - Compared to all the average exchange rate for the year 2015, the negative effect of the assumptions on exchange rates on Ebitda can be estimated at about EUR 10 million
- The Group forecasts a growth in sales volumes for both cement (in particular in Scandinavia, Egypt and Malaysia) and rmc (mainly in Turkey and Italy)
- Waste treatment subsidiaries in Turkey and United Kingdom are expected to improve their operations
- Efficiency savings on energy costs and reduction of fixed costs are expected





This presentation has been prepared by and is the sole responsibility of Cementir Holding S.p.A. (the "Company") for the sole purpose described herein. In no case may it or any other statement (oral or otherwise) made at any time in connection herewith be interpreted as an offer or invitation to sell or purchase any security issued by the Company or its subsidiaries, nor shall it or any part of it nor the fact of its distribution form the basis of, or be relied on in connection with, any contract or investment decision in relation thereto. This presentation is not for distribution in, nor does it constitute an offer of securities for sale in Canada, Australia, Japan or in any jurisdiction where such distribution or offer is unlawful. Neither the presentation nor any copy of it may be taken or transmitted into the United States of America, its territories or possessions, or distributed, directly or indirectly, in the United States of America, its territories or possessions or to any U.S. person as defined in Regulation S under the US Securities Act 1933 as amended.

The content of this document has a merely informative and provisional nature and is not to be construed as providing investment advice. The statements contained herein have not been independently verified. No representation or warranty, either express or implied, is made as to, and no reliance should be placed on, the fairness, accuracy, completeness, correctness or reliability of the information contained herein. Neither the Company nor any of its representatives shall accept any liability whatsoever (whether in negligence or otherwise) arising in any way in relation to such information or in relation to any loss arising from its use or otherwise arising in connection with this presentation. The Company is under no obligation to update or keep current the information contained in this presentation and any opinions expressed herein are subject to change without notice. This document is strictly confidential to the recipient and may not be reproduced or redistributed, in whole or in part, or otherwise disseminated, directly or indirectly, to any other person.

The information contained herein and other material discussed at the presentation may include forward-looking statements that are not historical facts, including statements about the Company's beliefs and current expectations. These statements are based on current plans, estimates and projections, and projects that the Company currently believes are reasonable but could prove to be wrong. However, forward-looking statements involve inherent risks and uncertainties. We caution you that a number of factors could cause the Company's actual results to differ materially from those contained or implied in any forward-looking statement. Such factors include, but are not limited to: trends in company's business, its ability to implement cost-cutting plans, changes in the regulatory environment, its ability to successfully diversify and the expected level of future capital expenditures. Therefore, you should not place undue reliance on such forward-looking statements. Past performance of the Company cannot be relied on as a guide to future performance. No representation is made that any of the statements or forecasts will come to pass or that any forecast results will be achieved.

By attending this presentation or otherwise accessing these materials, you agree to be bound by the foregoing limitations.

For further information please contact our Investor Relations Office:

T +39 06 32493481 F +39 06 32493274 E invrel@cementirholding.it

